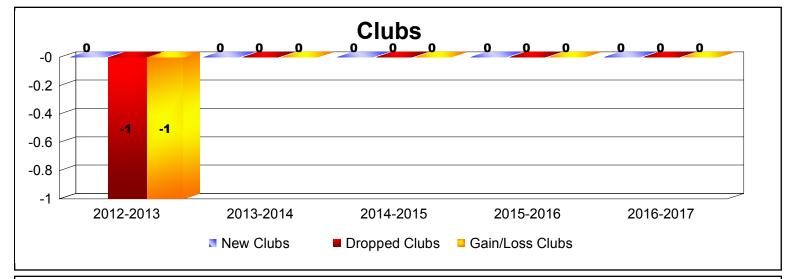
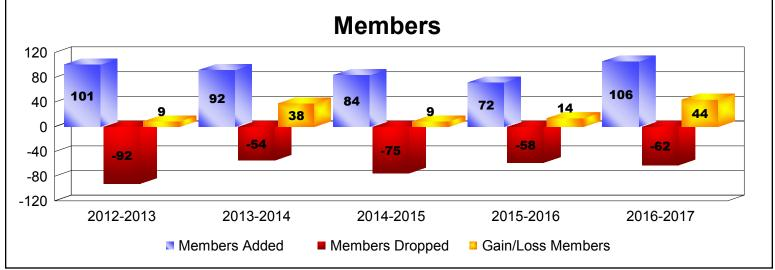
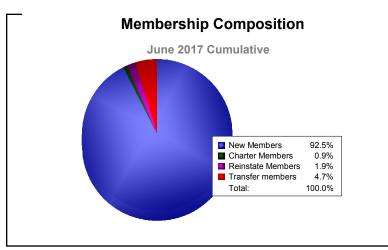
District 112 A

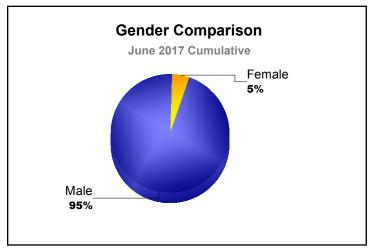
As of June 2017 Cumulative

Year	New Clubs	Dropped Clubs	Gain/ Loss Clubs	New Members	Charter Members	Reinstate Members	Transfer Members	Total Member Added	Total Members Dropped	Gain/ Loss Members
2012-2013	0	-1	-1	96	0	2	3	101	-92	9
2013-2014	0	0	0	91	0	1	0	92	-54	38
2014-2015	0	0	0	80	0	1	3	84	-75	9
2015-2016	0	0	0	68	0	2	2	72	-58	14
2016-2017	0	0	0	98	1	2	5	106	-62	44
Average	0	0	0	87	0	2	3	91	-68	23









MBR0065 Page 1 of 1 7/21/2017 12:49:46PM